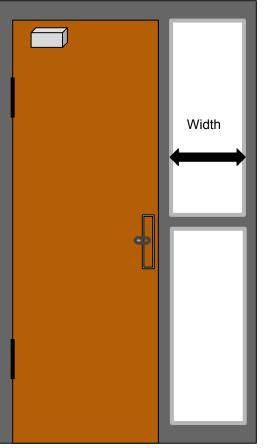
## **Retail Pricing for Sidelights**

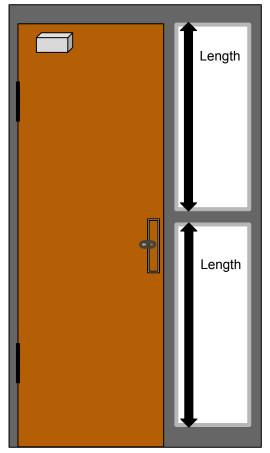
Your shutter sizes should include the inside frame measurements plus 3 inches added to the length and 3 inches added to the width. The extra 3 inches will overlap onto the steel frame around the glass, which will be 1 ½ inches on all four sides.



The width of both sections should be the same but the length of each section can be different.

## Flat Shutter Size Up to 16" Wide

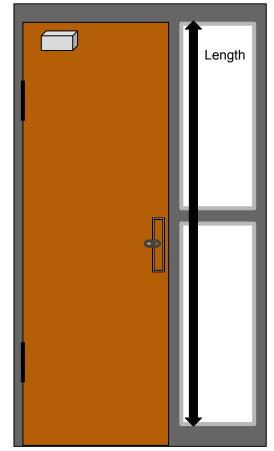
Length up to 21"...\$85 Length up to 29"...\$90 Length up to 45"...\$117 Length up to 76"...\$135 Call for price on oversized shutters



We suggest the top and bottom be made separate. The area next to classroom doors is often a location for waste buckets or other items that may need to be moved to operate the shutter. By making a separate shutter for the bottom, you have options.

## Flat Shutter Size Up to 24" Wide

Length up to 21"...\$99 Length up to 29"...\$117 Length up to 45"...\$144 Length up to 76"...\$207 Call for price on oversized shutters



Alternatively, you can measure the two sections to be covered with one shutter

## Flat Shutter Size Up to 47" Wide

Length up to 21"...\$171 Length up to 29"...\$189 Length up to 45"...\$207 Length up to 76"...\$324 Call for price on oversized shutters